

www.immunoway.com

CA IX (PTR2373) IHC kit

CatalogNo: IHCM6225 Recombinant R

Key Features

Host Species Mouse 	ReactivityHuman,	Applications IHC
lsotype • lgG		

Recommended Dilution Ratios

Storage

Storage*	2°C to 8°C/1 year
----------	-------------------

Basic Information

Clone Number PTR2373

Immunogen Information

Immunogen	Recombinant protein
Specificity	This antibody detects endogenous levels of CA IX protein.

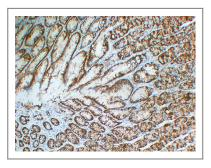
Target Information

Gene name CA9

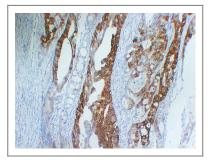
Protein Name Carbonic anhydrase 9

	can borne anni yarabe b		
	Organism	Gene ID	UniProt ID
	Human	<u>768;</u>	<u>Q16790;</u>
	Mouse	<u>230099;</u>	<u>Q8VHB5;</u>
Cellular Localization	Membranous		
Tissue specificity	Expressed primarily in carcinoma cells lines. Expression is restricted to very few normal tissues and the most abundant expression is found in the epithelial cells of gastric mucosa.		
Function	Catalytic activity:H(2)CO(3) = CO(2) + H(2)O.,cofactor:Zinc.,Function:Reversible hydration of carbon dioxide. Participates in pH regulation. May be involved in the control of cell proliferation and transformation. Appears to be a novel specific biomarker for a cervical neoplasia.,induction:By hypoxia.,PTM:Asn-346 bears high-mannose type glycan structures.,similarity:Belongs to the alpha-carbonic anhydrase family.,subcellular location:Found on the surface microvilli and in the nucleus, particularly in nucleolus.,subunit:Forms oligomers linked by disulfide bonds.,tissue specificity:Expressed primarily in carcinoma cells lines. Expression is restricted to very few normal tissues and the most abundant expression is found in the epithelial cells of gastric mucosa.,		

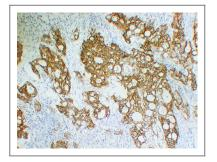
Validation Data



Human stomach tissue was stained with Anti-CA IX (PTR2373) Antibody



Human colon carcinoma tissue was stained with Anti-CA IX (PTR2373) Antibody



Human colon carcinoma tissue was stained with Anti-CA IX (PTR2373) Antibody



Human renal clear cell carcinoma tissue was stained with Anti-CA IX (PTR2373) Antibody



Human renal clear cell carcinoma tissue was stained with Anti-CA IX (PTR2373) Antibody

Contact information

Orders:	order@immunoway.com
Support:	tech@immunoway.com
Telephone:	408-747-0189 (USA) 400-8787-807(China)
Website:	http://www.immunoway.com
Address:	2200 Ringwood Ave San Jose, CA 95131 USA



Please scan the QR code to access additional product information: CA IX (PTR2373) IHC kit

For Research Use Only. Not for Use in Diagnostic Procedures.

Antibody | ELISA Kits | Protein | Reagents